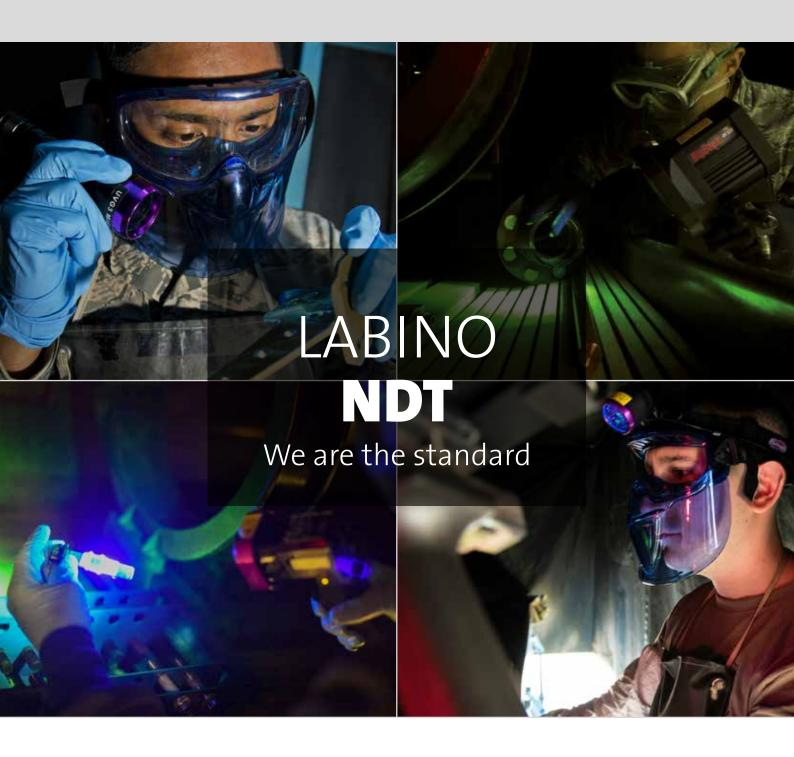


The 2022 Labino NDT Catalog is dedicated to safety Product compliance + 3rd party audit = Safety















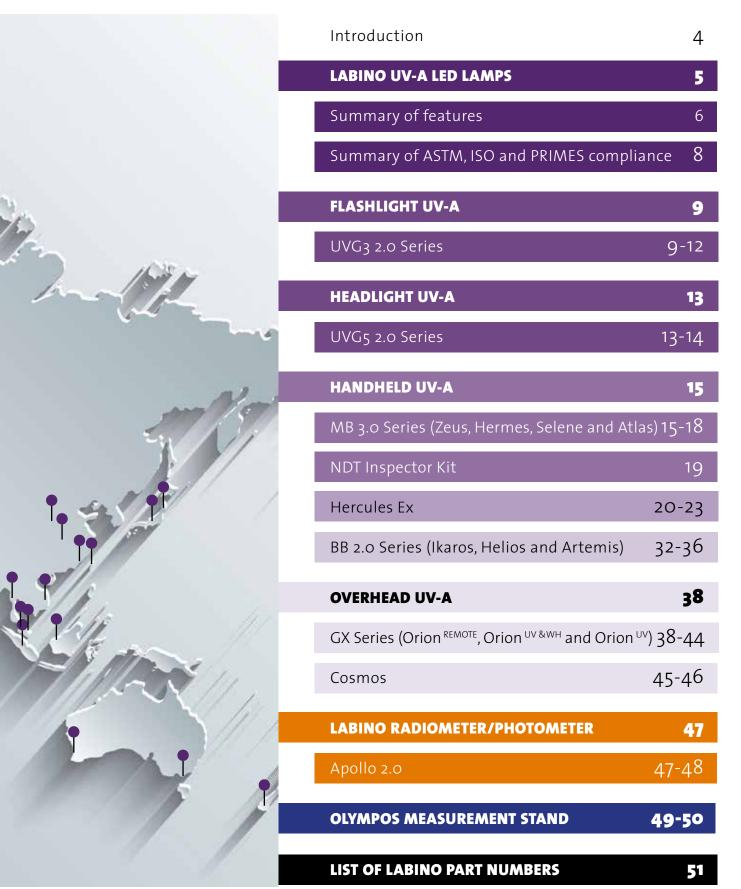


Labino AB 50 Countries – 80 Distributors – 25 Service Centers – 7 Calibration Centers





Contents







Warm greetings to you from the Labino team, the leading manufacturer of high quality UV Inspection lights and measurement instruments.

Labino is the only company in the world that focuses exclusively on developing UV lights. UV lights is not just another division for us. We are not distracted by manufacturing mag benches, chemicals, FPI lines, boxes or anything else. We have developed a complete product line of UV lights for NDT professionals, with one mission and one mission only, to offer the best and most durable product portfolio in the world that can be used in the toughest working conditions anywhere. We seek to continuously upgrade

(France) and Singapore. All calibration centers follow a specific process proprietary to Labino, all have the same equipment, and all receive the same training. We do not allow comparison calibrations at any Labino authorized calibration center

Labino follows closely, and its products are tested to comply with, a variety of Industry standards such as ASTM E3022-18 and ISO 3059-12, as well as PRIMES requirements such as Rolls-Royce RRES 90061, Airbus AITM6-1001, USAF, The Boeing Co., Pratt & Whitney and more.

Labino AB is an ISO 9001-2015 certified company and an accredited Calibration Laboratory as per ISO/IEC 17025.

we offer a 3-year warranty on our new stationary lights and a 2-year warranty on our new portable lights

this product portfolio with newer technologies. That is why we offer a 3-year warranty on our new stationary lights and a 2-year warranty on our new portable lights.

All Labino products are manufactured in Sweden with many first to market products in our portfolio such us explosion proof UV lights, waterproof UV lights, penetrant resistant UV lights, wireless UV meters and more. Our products are available in over 50 countries via a wide network of 80 distributors, 25 service centers and 7 calibration centers.

Our Apollo 2.0 dual meter calibration services are now offered in Chicago (USA), Houston (USA), Toronto (Canada), Stockholm (Sweden), Bilbao (Spain), St. Etienne de Tulmont

We would like to acknowledge that "field pictures" inside this catalog are the work of US Airforce. We would like to publicly thank the USAF Department of Public Affairs for granting us permission to use them.

If you have any questions, suggestions or complaints please contact me directly at lisel.athanasiadis@labino.com. My kindest regards to you and your team,

Lisel AthanasiadisManaging Director



NDT Technician of the 108th Maintenance Squadron analyzes a part of the KC-135R Stratotanker aircraft using a Labino UVG5 headlight and a Labino BB 2.0 Series at Joint Base McGuire-Dix-Lakehurst, N.J., Sept. 22, 2019.



"We would like to acknowledge that "field pictures" inside this catalog are the work of US Airforce. We would like to publicly thank the USAF Department of Public Affairs for granting us permission to use them"




NDI Technician of the 5th Maintenance Squadron is testing for cracks and imperfections on B-52H Stratofortress parts and aircraft support equipment with a UVG3 UV light at Minot Air Force Base, N.D., Jan. 25, 2019.



NDT Industries

We find solutions to your specific needs:



AEROSPACE

All PRIMES have a choice of a Labino UV light that complies with their respective internal requirements



ARITIME

Durable and waterproof products tested to function in extreme weather conditions



DEFENSI

Products build to comply with military specifications and standards



PIPELINES

All Labino handheld lamps have a battery option for field inspections



AUTOMOTIVI

Light and compact lights used 24 x 7 in a serial production environment



OIL & GAS

Explosion proof products keep your personnel and physical assets safe

Labino LED Lamps

We thoroughly investigate the specific needs of every industry and design unique products that address them.

Labino offers a wide range of LED lamps, equipped with a variety of features, to satisfy the needs of UV light users in all industries engaging with magnetic particle and liquid penetrant inspections. Labino products are especially designed to offer convenience without compromising performance. The key characteristic of all Labino LED products is that they weigh less than many comparable products on the market today and they are extremely durable.

All our LED products have been tested against industry standards such as ASTM E3022-18, EN ISO 3059-12 and specifications of PRIMES such as Rolls-Royce RRES 90061 and Airbus AITM6-1001.

New LED Products

The NDT world now has Cosmos, a dedicated UV light for wash stations. A single Cosmos light covers with UV an area of 7×7 feet (2 x 2 meters). Ideal for large aerospace users.

BB 2.0 Series is now penetrant resistant and has an Ingress Protection 68 (IP68 Waterproof). The beam profile is probably the largest and smoothest from any portable UV light on the market today. Depending on the model, the beam diameter is 10-11 inches / 26-28 cm. BB 2.0 Ikaros and BB 2.0 Helios maintain the existing intensities of \approx 4 000 μ W/cm² and \approx 9 000 μ W/cm², respectively, with improved battery running times of 7 hours and 6 hours, respectively. BB 2.0 Artemis is the most powerful handheld UV LED light in the world with UV intensity in excess of 22 000 μ W/cm².

UVG3 2.0 is now penetrant resistant and has an Ingress Protection 68 (IP68 Waterproof). Depending on the model, the beam diameter is 3-5 inches / 8-12.5 cm. The floodlight model has been tested to comply with ASTM E3022-18, Airbus AITM6-1001 and Rolls-Royce RRES 90061.

UVG5 2.0 is the only UV headlight worldwide in compliance with Rolls-Royce RRES 90061. Five different models offer users plenty of battery life and white light options.


MB 3.0 now comes with higher UV intensities as well. Selene and Atlas have UV intensities in excess of 9 000 μ W/cm². Zeus and Hermes maintain intensities of 4 500 μ W/cm².

Don't miss the Inspector Kit, a combination of 3 UV lights (MB 3.0, UVG3 2.0, UVG5 2.0) and 1 UV meter (Apollo 2.0).

Warranty Policy

All stationery GX Orion models carry a 3 year warranty. All portable models launched in 2019 or after, namely BB 2.0 Series, UVG3 2.0 Series, UVG5 2.0 Series and MB 3.0 Series carry a 2-year warranty.

NDI Technician of the 100th Maintenance Squadron performs a magnetic particle inspection on a sample part, at RAF Mildenhall, England, Feb. 7, 2019 using a Labino MB 2.0 Series UV light. Magnetic particle inspections are used to identify stress fatigue fractures on a high variety of parts, varying from bolts, tow bars and other supporting aerospace ground equipment.





NDI Technician of the 5th Maintenance Squadron non-destructive inspection journeyman, shines a Labino UVG3 UV light during a fluorescent penetrant inspection at Minot Air Force Base, N.D., Oct. 18, 2016. The UV light helps locating cracks and imperfections on parts of the B-52H Stratofortress and aircraft support equipment.





NDI Technician of the 108th Maintenance Squadron looks at cracks seen on a KC-135 Stratotanker part using a Labino BB 2.0 Series UV light, during a training session at Joint Base McGuire-Dix-Lakehurst, N.J., April 22, 2017.



Compliance with relevant ASTM and ISO Standards as well as Industry Engineering specifications

| Ξ | | Г | | | | | | | | | | | | | | | | | | | | | | |
|-----------------------------------------------------|--------------------------------------------|------------------|-------------|--------------------------------|---------------|---------------|----------------|--------------------------------|-------------|-------------|-------------------------|---------------|---------------------------|---------------|---------------------------|--------------|--------------------------|----------------------------------------|--------------------|-------------------|--------------------|--------------------|-------------------|--------------------|
| COMPLIES WITH USAF Requirements | 1 | ľ | ` | | ` | ` | ı | | <i>'</i> | 1 | I | ` | ` | 1 | ı | ` | ` | | 1 | ` | ` | ı | ` | ` |
| COMPLIES WITH ISO 3059-12 Standard | > | `` | > | | <i>></i> | > | `> | | <i>/</i> | `> | ` | `> | `* | `> | `, | `> | `, | | / | `> | `> | `` | ` | ` |
| COMPLIES WITH The Boeing Co Requirements | | ١. | > | | ı | ` | ı | | <i>/</i> | `> | ` | ` | `* | ı | ı | | ı | | 1 | I | `> | 1 | 1 | ` |
| COMPLES WITH Pratt & Whitney Requirements | | , | ` | | / | ` | ı | | , | ` | ` | ` | ` | ` | ` | ` | ` | | 1 | ` | ` | ı | ` | ` |
| COMPLES WITH Airbus AITM6-1001 Testing Method | 1 | ` | ` | | ^ | ` | ı | | ^ | ` | ` | ` | ` | ` | `, | ` | `, | | 1 | `> | ` | 1 | ` | ` |
| COMPLIES WITH Rolls-Royce RRES 9006/ Specification | | | ` | | ı | > | I | | / | ` | ` | ` | `, | 1 | ı | 1 | ı | | 1 | ı | ` | 1 | 1 | ` |
| COMPLES WITH ASTM E3022-2018 Standard | ` | , | ` | | , | ` | ` | | <i>'</i> | ` | ` | ` | ` | ` | `, | ` | ` | | , | `, | ` | ` | ` | ` |
| UV Intensity at 38 cm (15") (µW/cm²) | 1 500-7 000 | 000 ∠ ≈ | ≈ 4 500 | | 0006≈ | ≈ 4 000 | ≈ 22 000 | | ≈ 4 000 | ≈ 4 500 | ≈ 4500 | ≈ 4 500 | ≈ 4500 | 0006≈ | 0006≈ | 0006≈ | 0006≈ | | ∞ 80 000 | 0006≈ | ≈ 4 000 | ∞ 80 000 | 0006≈ | ≈ 4 000 |
| Built in White Light LED | > | \ | 1 | | ı | 1 | ı | | ı | ` | ` | 1 | I | ` | ` | ı | ı | DLIGHT | 1 | I | ı | optional | optional | |
| Labino AB LED UV Lights | GX SERIES – OVERHEAD LIGHT GX Orion REMOTE | GX Orion UV & WH | GX Orion U∨ | BB 2.0 SERIES – HANDHELD LIGHT | BB 2.0 Helios | BB 2.0 Ikaros | BB 2.0 Artemis | MB 3.0 SERIES - HANDHELD LIGHT | Hercules Ex | MB 3.0 Zeus | MB 3.0 Zeus with Athena | MB 3.0 Hermes | MB 3.0 Hermes with Athena | MB 3.0 Selene | MB 3.0 Selene with Athena | MB 3.0 Atlas | MB 3.0 Atlas with Athena | MB 2.0 SERIES – FLASHLIGHT / HEADLIGHT | UVG3 2.0 Spotlight | UVG3 2.0 Midlight | UVG3 2.0 Floodight | UVG5 2.0 Spotlight | UVG5 2.0 Midlight | UVG5 2.0 Floodight |

PLEASE NOTE: The above models are in compliance with the above ASTM and ISO standards as well as industry specifications as indicated on the table above irrespective of the power source (Battery or Mains).



UVG3 2.0 Floodlight (PN: L136) UVG3 2.0 Midlight (PN: L135) UVG3 2.0 Spotlight (PN: L134)









2 Year warranty

Powerful, penetrant resistant and with an Ingress Protection 68 (IP68 Waterproof). The beam profile is probably the largest and smoothest from any UV-A torch light on the market today. Depending on the model, the beam diameter is 3-5 inches / 8-12 cm and with intensities that vary from \approx 4 000 to 80 000 μ W/cm²! Selected models have been tested to comply with ASTM E3022-18, Rolls-Royce RRES 90061 and Airbus AITM6-1001. Battery running times are up to 8 hours.







UVG3 2.0 Series products are small and compact UV-A lights with a powerful output, a convenient tool for quick inspections. The UVG3 2.0 torch weighs just 211 grams (7.4 oz). The UVG3 2.0 Series has been specifically designed to meet the ASTM E3022-18 and ISO 3059-12 standards as well as Rolls-Royce RRES 90061, Airbus AITM6-1001 and other requirements set by the PRIMES.










UVG3 2.0 Floodlight (PN: L136)

UVG3 2.0 Floodlight has been tested to comply with ASTM E3022-18 and ISO 3059-12 standards as well as with Rolls-Royce RRES 90061 and Airbus AITM6-1001. It generates an intensity of approximately 4 000 μ W/cm² at 38 cm (15 inches). The battery running time is 4 hours.

Beam profile > 1 000 µW/cm² measured at 15 inches/ 38 cm of UVG3 2.0 Floodlight:

Beam Size in inch / (cm) - intensity in μw/cm²



FACTS ABOUT UVG3 2.0 FLOODLIGHT

| Output Characteristics | UVG3 2.0 Floodlight |
|---------------------------------------------|-----------------------------------------------------------|
| Intensity Visible light Beam > 1 000 µW/cm² | ≈ 4 000 µW/cm² <1.5 lux / 0.1 fc Ø 4.8 inches/12 cm |

At a distance of 38 cm (15 inches)



UVG GOOSENECK ARM

UVG3 2.0 torches can be mounted on a Labino UVG Gooseneck arm (PN: A532).



UVG3 2.0 KIT (DOUBLE) PACKAGE INCLUDES:

Two lamps, Car Charger, Three Batteries, UV Block Goggles, External Charger for wall outlet, carrying case, two belt holsters, two wrist bands, 2 rubber bumpers.



UVG₃ 2.0 KIT (SINGLE) PACKAGE INCLUDES:

Lamp, Car Charger, Two Batteries, UV Block Goggles, External Charger for wall outlet, carrying case, belt holsters, wrist band, rubber bumper.





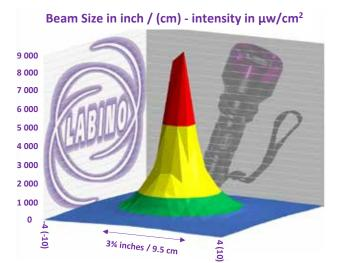




UVG3 2.0 Spotlight (PN: L134) UVG3 2.0 Midlight (PN: L135)

UVG3 2.0 Spotlight and UVG3 2.0 Midlight have been tested to comply with both ASTM E3022-18 and ISO 3059-12 standards. UVG3 2.0 Midlight also complies with Airbus AITM6-1001 at a working distance of 21 inches (53 cm). They generate intensities of approximately 80 000 μ W/cm² and 9 000 μ W/cm² at 38 cm (15 inches), respectively. The battery running time is 4 hours for the Spotlight and 8 hours for the Midlight. NDT Technicians at US Airforce should ask for UVG3 2.0 Midlight (PN: L135). UVG3 2.0 Spotlight (PN: L134) is not in compliance with USAF.

Beam profile > 1 000 µW/cm² measured at 15 inches/ 38 cm of UVG3 2.0 Midlight:



FACTS ABOUT UVG3 2.0 Spotlight and UVG3 2.0 Midlight

| Output | UVG3 2.0 | UVG3 2.0 |
|---------------------------------------------|-----------------------------------------------------------|-----------------------------------------------------------|
| Characteristics | Spotlight | Midlight |
| Intensity Visible light Beam > I 000 µW/cm² | ≈ 80 000 µW/cm² < 20 lux / 2 fc Ø 3.0 inches/7.6 cm | ≈ 9 000 µW/cm² < 3 lux / 0.3 fc Ø 3.8 inches/9.5 cm |

At a distance of 38 cm (15 inches)

TECHNICAL DATA

| | UVG3 2.0 | | | |
|-----------------------|----------------------------------------------------------------|--|--|--|
| | | | | |
| UV LED: | 1 | | | |
| Wavelength: | 365 nm (peak) +/- 5 nm | | | |
| Estimated LED life: | 30 000 hours | | | |
| UV-B: | 100% free from UV-B | | | |
| Filter: | White light block filter | | | |
| Power supply: | Battery | | | |
| Weight UVG3 2.0: | 211 grams (7.4 oz) | | | |
| Battery running time: | Spotlight: 4 hours Midlight: 8 hours Floodlight: 4 hours | | | |

Accessories for UVG3 2.0 Series

| | UVG3 2.0 |
|--------------------------------------------------------------------------------------|----------|
| UV Block Visor (PN: S400) | 7 |
| UV Block Goggles "XC" (PN: S505) | 7 |
| Tripod (PN: A600) | |
| UVG Gooseneck ARM (PN: A532) | ** |
| Customized Carrying Case (PN: C3100 for one torch) (PN: C3300 for two torches) | |



UVG5 2.0









2 Year warranty

Extremely durable! Compact, powerful and adjustable headlight that frees your hands during inspections. White light is optional. The beam profile is probably the largest and smoothest from any UV-A headlight on the market today. Depending on the model, the beam diameter is 3-5 inches / 8-12 cm and with intensities that vary from ≈ 4 000 to 80 000 μW/cm²! Selected models have been tested to comply with ASTM E3022-18, Rolls-Royce RRES 90061 and Airbus AITM6-1001. Battery running times are up to 14 hours.



ADJUSTABLE LIGHTThe lamp can be adjusted to three different angles.





BATTERY POWERED

Powered by two lithium batteries that can be recharged either by a cigarette outlet in a vehicle, a wall outlet or a PSU charger (without removing the batteries).





ONE UV LED WITH WHITE LIGHT BLOCK FILTER AND OPTIONAL FOUR WHITE LIGHT LEDS

A high quality UV LED with respective high quality white light block filter that does not suffer from solarization. Two different white lights: (a) a strong "search" white light for use in dark and tight spaces such as pipes and tanks and (b) a visual inspection white light.



ON/OFF SWITCH

On/Off switch is positioned at the back to prevent accidental activation.



FACTS ABOUT UVG5 2.0

| Part Number | Model | White Light | UV Intensity / Beam Size |
|----------------|---------------------|-------------|-----------------------------------------------------------|
| L127 | UVG5 2.0 Spotlight | YES | 80 000 μW/cm² / Ø 3 inches / 7.6 cm |
| .128 | UVG5 2.0 Midlight | YES | 9 000 μW/cm² / Ø 3.8 inches / 9.5 cm |
| 9 | UVG5 2.0 Midlight | NO | 9 000 μW/cm² / Ø 3.8 inches / 9.5 cm |
| | UVG5 2.0 Floodlight | YES | 4 000 μ W/cm ² / Ø 4.8 inches / 12 cm |
| 131 | UVG5 2.0 Floodlight | NO | 4 000 μ W/cm ² / ϕ 4.8 inches / 12 cm |

UVG5 2.0

UVG5 2.0 Spotlight, Midlight and Floodlight have been tested to comply with both ASTM E3022-18 and ISO 3059-12 standards. The UVG5 2.0 Floodlight also complies with Rolls-Royce RRES 90061 and Airbus AITM6-1001. The Spotlight, Midlight and Floodlight generate intensities of approximately 80 000 μ W/cm², 9 000 μ W/cm² and 4 000 μ W/cm² at 38 cm (15 inches), respectively. The battery running time is approximately 8 hours for the Spotlight

and Floodlight and 14 hours for the Midlight. Charging time is 3 hours. Three models (Spotlight - L127, Midlight - L128 and Floodlight - L130) come with white light. There are two different white lights you can operate the UVG5 2.0 with, (a) a strong "search" white light for use in dark and tight spaces such as pipes and tanks and (b) a visual inspection white light. NDT Technicians at US Airforce should ask for Part Number UVG5 2.0 Midlight (PN: L129).



NDI Technician of the 108th Maintenance Squadron, analyzes a part of the KC-135R Stratotanker aircraft at Joint Base McGuire-Dix-Lakehurst, N.J., using a Labino UVG5 headlight.



MB 3.0 Zeus

(Mains model PN: L119, Battery model PN: L118)

MB 3.0 Hermes

(Mains model PN: L121, Battery model PN: L120)



2 Year warranty

MB 3.0 Selene (Mains model PN: L139, Battery model PN: L138)

MB 3.0 Atlas (Mains model PN: L125, Battery model PN: L124)

This compact light is simply Genius! A combination of smart mechanics and efficient electronics, designed to survive extreme temperatures and harsh working conditions, 24 x 7. Penetrant resistant, with acoustic battery indicator and certified with an ingress protection marking of IP68. Depending on the model, the beam diameter is 8-9 inches / 20-22 cm and with intensities that vary from \approx 4 500 to 9 000 μ W/cm². Zeus and Selene are equipped with a strong white light as well.



OPTIONAL SPRAY CAN HOLDER ACCESSORY "ATHENA"

Athena mounts on the light and can fit ALL aerosol brands that are used in NDT. Buy it factory installed or add it later (PN: A503).



OPTIONAL MEASUREMENT ACCESSORY "OLYMPOS"

Your daily NADCAP and/or ASTM E3022-18 checks can be carried out accurately with an Olympos stand (PN: A542) and an Apollo 2.0 dual meter (PN: M505).





AC (MAINS) POWERED MODELS

come with 8 ft (2.5 meter) cables, but length can be customized. Add a Flexible arm accessory (PN: A538) near your mag bench for convenience.



BATTERY POWERED MODELS

Powered by two Li-ion batteries that can be recharged either by a cigarette outlet in a vehicle, a wall outlet or a PSU charger (without removing the batteries) – 2 hours charging time.





ACOUSTIC BATTERY INDICATOR

gives NDT technicians warning sounds indicating the remaining battery run time of the light.



BATTERY VERSION PACKAGE INCLUDES:

Lamp, Car Charger, Four Batteries, UV Block Goggles, External Charger for wall outlet, Carrying Case, Belt holster, Power supply for charging batteries while operating.



MAINS VERSION PACKAGE INCLUDES:

Lamp with 2.5 meter (8 feet) cord, Power Supply Unit 100-240V AC, AC power cord, UV Block Goggles, Carrying Case. The cord can be customized to the length of your choice.

MB 3.0 Series products Zeus, Hermes, Selene and Atlas are

lights with UV-A output. They are compact and weigh less than many comparable products but are extremely robust in nature, designed for heavy industries with very difficult operating environments. The AC (mains) operated model weighs just 650 grams (1.4 lbs) and the battery operated model weighs just 680 grams (1.5 lbs).

The MB 3.0 Series has been specifically designed to meet the ASTM E3022-18 and ISO 3059-12 standards as well requirements set by the PRIMES. The optics used in the MB 3.0 Series meet the Rolls-Royce RRES 90061 specification. The beam profile of the UV light is extremely homogenous without any footprints showing from the LEDs, shades, dark spots or other disturbing defects.









MB 3.0 Zeus (Mains model PN: L119, Battery model PN: L118) MB 3.0 Hermes (Mains model PN: L121, Battery model PN: L120)

MB 3.0 Zeus and MB 3.0 Hermes have been tested to comply with both ASTM E3022-18 and ISO 3059-12 standards as well as with the internal requirements of all PRIMES listed on page 8, including Rolls-Royce RRES 90061 and Airbus AITM6-1001. MB 3.0 Hermes is also in compliance with USAF. These UV lights generate an intensity of approximately 4 500 $\mu\text{W}/\text{cm}^2$ at 38 cm (15 inches) and the battery version has a running time of 3.5 hours.

Difference between Zeus and Hermes: Zeus is equipped with a strong white light LED that generates 1 o76 lux (100 fc) for after inspection. Hermes does not have a white light LED for organizations that do not allow use of white light.

The battery versions of MB 3.0 Zeus and MB 3.0 Hermes have a useful accessory, the Athena spray can holder, which works with all aerosol brands. Get it factory installed or add one later (PN: A503).

MB 3.0 Zeus (battery) with Athena, PN: L122. MB 3.0 Hermes (battery) with Athena, PN: L123.



FACTS ABOUT MB 3.0 ZEUS, MB 3.0 HERMES

| Output | MB 3.0 Zeus |
|---------------------------------------------|----------------------------------------------------------|
| Characteristics | MB 3.0 Hermes |
| Intensity Visible light Beam > I 000 µW/cm² | ≈ 4 500 µW/cm² < 2 lux / 0.2 fc Ø 9 inches / 22 cm |

At a distance of 38 cm (15 inches)

Beam profile > 1 000 $\mu W/cm^2$ measured at 15 inches / 38 cm of Zeus and Hermes:



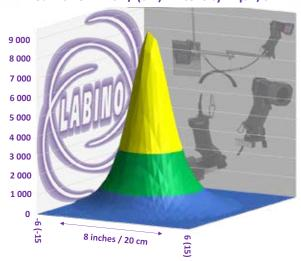
FACTS ABOUT MB 3.0 SELENE, MB 3.0 ATLAS

| Output | MB 3.0 Selene | | | | |
|---------------------------------------------|----------------------------------------------------------|--|--|--|--|
| Characteristics | MB 3.0 Atlas | | | | |
| Intensity Visible light Beam > 1 000 µW/cm² | ≈ 9 000 µW/cm² < 4 lux / 0.4 fc Ø 8 inches / 20 cm | | | | |

At a distance of 38 cm (15 inches)

Beam profile > 1 000 μ W/cm² measured at 15 inches / 38 cm of Selene and Atlas:

Beam Size in inch / (cm) - intensity in μw/cm²





NDI Technicians of the 100th Maintenance Squadron perform a magnetic particle inspection on sample parts, at RAF Mildenhall, England, using Labino MB 2.0 Series UV lights.









MB 3.0 Selene (Mains model PN: L139, Battery model PN: L138) MB 3.0 Atlas (Mains model PN: L125, Battery model PN: L124)

MB 3.0 Selene and MB 3.0 Atlas have been tested to comply with ASTM E3022-18 and ISO 3059-12 standards. Both models comply with Airbus AITM6-1001 at a working distance of 21 inches (53 cm). MB 3.0 Atlas complies with the internal requirements of US Airforce as well. These UV lights generate an intensity of approximately 9 000 μ W/cm² at 38 cm (15 inches) and the battery version has a running time of 2.5 hours.

Difference between Selene and Atlas: Selene is equipped with a strong white light LED that generates 1 076 lux (100 fr) for after inspection. Atlas does not have a white light LED for organizations that do not allow use of white light.

The battery versions of MB 3.0 Selene and MB 3.0 Atlas has a useful accessory, the Athena spray can holder, which works with all aerosol brands. Get it factory installed or add one later (PN: A503).

MB 3.0 Selene (battery) with Athena, PN: L140. MB 3.0 Atlas (battery) with Athena, PN: L126.

TECHNICAL DATA

| | MB 3.0 Zeus, MB 3.0 Hermes, MB 3.0 Selene and MB 3.0 Atlas | | | |
|------------------------------------|-------------------------------------------------------------------|--|--|--|
| UV LED: | 4 (MB 3.0 Zeus, MB 3.0 Hermes) 3 (MB 3.0 Selene, MB 3.0 Atlas) | | | |
| Wavelength: | 365 nm (peak) +/- 5 nm | | | |
| Estimated LED life time: | 30 000 hours | | | |
| UV-B: | 100% free from UV-B | | | |
| Filter: | White light block filter | | | |
| Power supply: | Battery and Mains | | | |
| Weight Battery: | 680 grams (1.5 lbs) | | | |
| Weight Mains: | 650 grams (1.4 lbs) | | | |
| Zeus/Hermes Battery running time: | 3.5 hours (+/- 5%) | | | |
| Selene/Atlas Battery running time: | 2.5 hours (+/- 5%) | | | |

Accessories for MB 3.0 Series

| , (6663301163 101 | 1VID 3.0 Series |
|----------------------------------------------------------------------------------------------|------------------------------------------------------------|
| | MB 3.0 Zeus, MB 3.0 Hermes, MB 3.0 Selene, MB 3.0 Atlas |
| UV Block Visor (PN: S400) | 0 |
| UV Block Goggles "XC" (PN: S505) | 7 |
| Flexible Arm for MB 2.0 Series (PN: A538 for Mains units) (PN: A541 for Battery units) | L |
| Friction Arm (PN: A530) | |
| Rubber Bumper (PN: F106) | *** |
| Protection PSU Bracket (PN: F211) | |
| Magnet for PSU (A601) | 100 ¥ 10 |
| Customized Carrying Case (PN: C1002) (PN: C1003 w / Athena) | |
| Thumb Screws for Battery Lid (F105) | |



NDT Inspector Kit (PN:K001)

2 Year warranty

The ultimate inspector kit to carry field inspections in a professional and reliable manner. All UV-A lights included are tested and certified to comply with ASTM E3022-18. UV-A Lights can be replaced with other models within the same series upon request.



MB 3.0 ZEUS
UV-A & WH handheld light with Athena spray can holder – PN: L122.



UVG3 2.0 MIDLIGHTUV-A flashlight with rubber bumper – PN: L135.



UVG5 2.0 MIDLIGHTUV-A & WH headlight with bump cap – PN: L128.



APOLLO 2.0

UV-A & White light meter calibrated by an ISO/ IEC 17025 laboratory – PN: M505.



CARRYING CASEFits all three UV-A lights (MB 3.0 Zeus with Athena, UVG₃ 2.0, UVG₅ 2.0), Apollo 2.0 meter and accessories. Carrying case has pockets for 4 Aerosol cans (Aerosols not included).

19

US Airforce NDT Technicians should instead ask for Part Number Koo2 which includes UV-A lights MB 3.0 Atlas with Athena (PN: L126), UVG5 2.0 Midlight UV-A headlight (PN: L129) and UVG3 2.0 Midlight (PN: L135) – All in compliance with USAF internal requirements.



Hercules Ex (PN: L3000)







can be used to charge batteries

explosive atmospheres.

without removing them from the

lamp. Charger must not be used in



2 Year warranty

Designed upon request of the military, Hercules is probably the most durable and shock-proof UV light in the world today, suitable for any "heavy duty" environment. It comes with explosion proof approvals and is tested to comply with ASTM E3022-18 and all PRIMES requirements, including Rolls-Royce RRES 90061 and Airbus AITM6-1001. Accidentally dropped it, kicked it, baked it in an oven, run it over by a tank? – it will still work! – The battery is inside the light; you don't need to worry it got smashed like ordinary lights.



work spaces.

with two rechargeable

batteries for ease of use in

field inspections and tight



Hercules Ex is an extremely durable product specifically developed for use in areas where the risk of an explosion is high. Use of explosion proof products is often required in Offshore Oil Rigs, Refineries, Aerospace, and Defense. It has successfully completed extremely tough tests, amongst them tests for thermal conditioning, Impact Tests, Drop Tests, IP tests that led to the ATEX certification (Certificate: ITS17ATEX402144X). This unique product is suitable for use in extreme weather conditions varying from 104° Fahrenheit (+ 40° Celsius) to minus 4° Fahrenheit (- 20° Celsius).

Furthermore, Hercules Ex has successfully completed all tests and audits leading to its certification for IECEx, NFPA 70 Article 500 for Class I (divisions II locations) and the United States military tests, Salt Fog Test and Explosive Atmosphere Test. It has an ingress protection marking of IP66.

This unique light is battery powered and has four UV LEDs that generate an intensity of 4 000 $\mu\text{W/cm}^2$. A charger is supplied with each lamp enabling users to charge the batteries without removing them from the lamp. Charging of batteries should only take place outside explosive atmospheres.

Hercules Ex has been tested to comply with ASTM E3022-18, Rolls-Royce RRES 90061 and Airbus AITM6-1001. A certificate of conformity is provided with every light as well as a 2-year warranty.

FACTS ABOUT HERCULES EX

| Output Characteristics | Hercules Ex |
|---------------------------------------------|------------------------------------------------------------|
| Intensity Visible light Beam > I 000 µW/cm² | ≈ 4 000 µW/cm² < 1.5 lux / 0.1 fc Ø 8 inches / 20 cm |

At a distance of 38 cm (15 inches)

TECHNICAL DATA

| | Hercules Ex |
|--------------------------|--------------------------|
| | |
| UV LED: | 4 |
| Wavelength: | 365 nm (peak) +/- 5 nm |
| Estimated LED life time: | 30 000 hours |
| UV-B: | 100% free from UV-B |
| Filter: | White light block filter |
| Power supply: | Battery |
| Weight: | 888 grams (2.0 lbs) |
| Battery running time: | 3 hours (+/- 5%) |



EXPLOSIVE ATMOSPHERE CERTIFICATIONS

ATEX certified for Group II, Zone II (Certificate: ITS17AT-EX402144X), IECEx, NFPA 70 Article 500 for Class I (divisions II locations), Explosive Atmosphere Test as per MIL-STD-810G.



OPERATE THE LAMP AS MAINS WHILE CHARGING BATTERIES

A separate PSU supplied can charge the batteries. This charger can only be used outside explosive atmospheres.



PACKAGE INCLUDES:

Lamp, Car Charger, Four Batteries, UV Block Goggles, External Charger for wall outlet, Carrying Case, Charging Power Supply.



TYPE-EXAMINATION CERTIFICATE

- 1. Type-examination Certificate (Module A)
- Equipment or Protective System intended for use in potentially explosive atmospheres (Directive 2014/34/EU)

 $\langle \epsilon_x \rangle$

3. Type examination certificate Nr ITS17ATEX402144X

4. **Product:** MB Hercules Ex

5. **Manufacturer:** Labino AB **Applicant:** Labino AB

6. Address: Fågelsångsvägen 16, Address: Fågelsångsvägen 16,

186 42 Vallentuna, 186 42 Vallentuna,

Swede Sweden

- 7. This product and any acceptable variation thereto are specified in the schedule to this certificate and therein referred to.
- 8. INTERTEK ITALIA S.p.A., certifies that the equipment or protective system has been found to comply with the essential Health and Safety Requirements relating to the design and construction of equipment and protective system intended for use in potentially explosive atmosphere, given in Annex II of the Directive.

The examination and tests results are recorded in confidential technical evaluation Intertek Report Nr. 104666450LHD-001, Revision 0, Dated 28 July 2021.

- Compliance with the Essential Health and Safety Requirements has been assured by compliance with EN IEC 60079-0:2018, EN IEC 60079-7:2015+A1:2018
 N IEC 60079-15:2019 except in respect of those requirements referred to at item 16 of the Schedule
- 10. If the sign X is placed after the certificate number, it indicates that the product is subject to Special Conditions for Safe Use specified in the schedule to this certifica
- 11. This Type Examination Certificate relates only to the design and construction of the specified product. Further requirements of the Directive apply to the manufacturing process and supply of this product. These are not covered by this certificate.
- 12. The marking of the product shall include the following:



II 3G Ex ec nC IIC T4 Gc -20° C \leq Tamb \leq $+40^{\circ}$ C

06-Sep-2021

Certificate issue date

Paul Moss
Certification Officer

Certification Officer Intertek Italia S.p.A.

This certificate has been issued by Intertek Italia S.p.A. on transfer from Intertek Testing & Certification Ltd. using the same issued original certificate number.



This Certificate is for the exclusive use of Intertek's client and is provided pursuant to the agreement between Intertek and its Client. Intertek's responsibility and liability are limited to the terms and conditions of the agreement. Intertek assumes no liability to any party, other than to the Client in accordance with the agreement, for any loss, expense or damage occasioned by the use of this Certificate. Only the Client is authorized to permit copying or distribution of this Certificate and then only in its entirety. Any use of the Intertek name or one of its marks for the sale or advertisement of the tested material, product or service must first be approved in writing by Intertek.

Intertek Italia S.p.A. Via Miglioli, 2/A - 20063 Cernusco sul Naviglio, Milano - Ital



IECEx Certificate of Conformity

INTERNATIONAL ELECTROTECHNICAL COMMISSION **IEC Certification System for Explosive Atmospheres**

for rules and details of the IECEx Scheme visit www.iecex.com

| Certificate No.: IECEx ITS 17.0056X Page 1 of 4 Certificate his | cITS 17.0056X Page 1 of 4 | Certificate history: |
|-----------------------------------------------------------------|---------------------------|----------------------|
|-----------------------------------------------------------------|---------------------------|----------------------|

Issue 1 (2018-06-11) Status: Issue No: 2 Current Issue 0 (2017-10-12)

Paul Moss

2021-09-06 Date of Issue:

Applicant: Labino AB

Fågelsångsvägen 16 SE-186 42 Vallentuna

Sweden

MB Hercules Ex Equipment:

Optional accessory:

Equipment protection by type of protection 'n' Type of Protection:

Ex ec nC IIC T4 Gc Marking:

-20°C ≤ Tamb ≤ +40°C

Approved for issue on behalf of the IECEx

Certification Body:

Position: **Certification Officer**

Signature:

(for printed version)

- This certificate and schedule may only be reproduced in full.
- This certificate is not transferable and remains the property of the issuing body.
 The Status and authenticity of this certificate may be verified by visiting www.iecex.com or use of this QR Code.



Certificate issued by:

Intertek Testing & Certification Limited ITS House, Cleeve Road Leatherhead Surrey, KT22 7SA United Kingdom





RISK 1 – INACCURATE CALIBRATIONS OF UV AND WHITE LIGHT METERS COULD DISRUPT YOUR OPERATIONS AND BE A REASON YOU ARE MISSING AN INDICATION

How many times did you test several meters in your shop, each showing different values? If you are paying USD 200-250 for a calibration, wouldn't you want your light to measure correctly?

There is a large population of UV and White Light Meters in use by NDT professionals today that does not measure UV irradiance and white light illuminance accurately. Either

the design of an instrument and the components (if any) that deteriorate over time.

Labino recommends that you purchase your units from OEMs that are audited and certified for ISO 17025 (or equivalent) with scope in UV and white light calibrations and continue to calibrate with labs that carry the same qualification.

There is a large population of UV and White Light Meters in use by NDT professionals today that does not measure UV irradiance and white light illuminance accurately

because the design is inadequate for this application or because the calibration was not performed properly. Lack of a valid calibration process or lack of appropriate equipment to perform the calibration are most often the reasons. This might cause your meter to overstate or understate UV and white light readings and indicate compliance or non-compliance with pledged standards, whatever the case might be.

Large user groups such as the US Airforce (10 000 μ W/cm² irradiance limit), Rolls-Royce compliant users (5 000 μ W/cm² irradiance limit), Pratt and Whitney compliant users (10 000 μ W/cm² irradiance limit), all have internal procedures, including limits on the irradiance they are allowed to use. Disruption of operations occurs because technicians are not allowed to use UV lights outside the pre-specified maximum and minimum values.

Example: If manufacturer X builds a light and sets intensity at 4 750 μ W/cm² to comply with Rolls-Royce RRES 90061 specification, a 6% error makes this light out of spec (i.e. irradiance is > 5 000 μ W/cm²). Those who follow the Rolls-Royce specification, measure, and document readings daily, before each shift, and stop working if their lamp shows higher than 5000 μ W/cm² and lower than 1200 μ W/cm².

Traceability to NIST by itself, does not guarantee accuracy. Your meter might have been calibrated by a Master that was 10th in line. That gives you at least 30-40% error even before your unit calibrates, which invalidates traceability.

Reputable manufacturers do not just sell meters, they keep statistics as required by relevant standards, and improve

Please note: ANSI/NCSL Z540.3-2006 (R2013) – "Withdrawn as an active standard (October 2020) and superseded by ISO/IEC 17025:2017".

Source: https://ncsli.org/page/z5403



User groups, such as NADCAP, that work with critical applications are concerned with accuracy and rightfully so:

NADCAP AUDIT CRITERIA AC7114/1 Rev. N, Section 5.14.1.2 states:

The ambient light level in the inspection area shall be controlled not to exceed 2 ft candles (20 lux)? YES NO

NADCAP AUDIT CRITERIA AC7114/1 Rev. N, Section 6.2.1.2 states:

The light meter is accurate to within \pm 5% of the standard reading? YES NO



RISK 2 – PROTECT AGAINST DISRUPTIONS AND MISSING INDICATIONS BY ACQUIRING A UV LIGHT TESTED TO COMPLY WITH ASTM E3022-18

ASTM E3022-18 is the best thing that happened to UV inspection lights. Professionals that work with critical applications, such as NADCAP, have incorporated ASTM E3022-18 in their checklists.

NADCAP AUDIT CRITERIA AC7114/1 Rev. N, Section 3.5.1 states:

Is there evidence from the manufacturer that the lamp meets the requirements of ASTM E3022? YES NO

This standard has increased the quality of UV LED lights exponentially. Despite this progress, there is quality and then there is "quality". Seven years after the release of this standard, still, not all manufacturers or authorized distributors know how to certify or recertify a UV light according to ASTM E3022-18.

NADCAP AUDIT CRITERIA AC7114/1 Rev. N, Section 5.13.1.9 states:

The repair of the system or replacement of a LED unit needs to be carried out by the manufacturer or authorised distributor/repair center? YES NO

NADCAP AUDIT CRITERIA AC7114/1 Rev. N, Section 5.13.1.9.1 states:

After repair or LED replacement the unit shall be recertified by the manufacturer? YES NO

ASTM E3022-18 has now been accepted as the global benchmark in all the 50 countries Labino operates. Airbus AITM6-1001 and Rolls-Royce RRES 90061 have taken ASTM E3022-18 a step further with even stricter requirements.

LIST OF TESTS REQUIRED FOR EVERY LAMP MODEL BY ASTM E3022-18

| Maximum Irradiance | Peak Wavelength |
|--------------------------------|---------------------------------------|
| Beam Irradiance Profile | Full Width Half Maximum (FWHM) |
| Minimum Working Distance | Longest Wavelength at Half Maximum |
| Temperature Stability | Excitation Irradiance |
| Maximum Housing Temperature | Current Ripple |
| Emission Spectrum | Filter Transmittance |



The tests performed, essentially make sure that the light is stable and there are no variations observed in beam intensity, flickering or strobing. Not just when a light is powered on, but most importantly when the light is warmed up. Why is this important?

 Intensity is not constant; it changes due to heat. If the light generates more heat than it should, intensity can drop significantly, much below the initial intensity, without the NDT operator even noticing.

Risk: The more the intensity drops, the required working distance and the covered area, both decrease much more than the NDT inspector is used to (or told to expect) and there is a greater risk of missing the indication.

NADCAP AUDIT CRITERIA AC7114/1 Rev. N, Section 7.16.3 states:

Was the UV-A intensity at the time of this survey at least 1200 μ W/cm²? YES NO

ii. Wavelength is not constant; it shifts to higher wavelengths due to heat. If the light generates more heat than it should, the wavelength can shift above the allowable limit of 370 nm without the NDT operator ever noticing.

Risk: The more the wavelength moves away from 370 nm, the greater the risk of missing the indication.

ASTM E3022-18, Section 7.6.4.7 states:

Determine the peak wavelength (i.e. wavelength with maximum spectral irradiance). See Fig. 3. (Peak Wavelength – Switch On, Ambient, and Elevated Temperature (7.6.4.7) 360 nm to 370 nm).

iii. The key reason why the ASTM E3022-18 standard specifically asks the tests to be performed as a single unit, taking into consideration ALL the parts that make



up the light such as the housing, filter, diodes, electronic circuit design, optical elements, cooling system, and power supply combination, is exactly that. To be able to determine the effectiveness of the cooling system on the LEDs and keep the intensity and wavelength within check.

Risk: If you have been solicited to buy replacement UV LED bulbs for use in Mercury UV equipment, by manufacturers in low-cost countries, with labels of compliance for ASTM E3022-18, NADCAP etc, please note that these bulbs are not in compliance with ASTM E3022-18 and are rejected by NADCAP. Support can be found in NADCAP auditor advisory (NDT – 19 – 005 UV-A LED Bulbs, dated 12/19/2019) – "The bulb does not meet the ASTM E3022 requirements as the standard addresses the certification of the entire lamp performance

including, housing, filter, diodes, electronic circuit design, optical elements, cooling system, and power supply combination".

ASTM E3022-18, Section 1.2 states:

These tests are intended to be performed only by the manufacturer to certify performance of specific lamp models (housing, filter, diodes, electronic circuit design, optical elements, cooling system, and power supply combination) and also includes limited acceptance tests or individual lamps delivered to the user. This test procedure is not intended to be utilized by the end user.

All ASTM E3022-18 tests are the obligation of the manufacturer to perform. The manufacturer is obligated to have all equipment necessary to perform measurements and provide accurate certifications.

RISK 3 – PROTECT YOUR EMPLOYEES' LIFE BY VALIDATING THE CERTIFICATE AUTHENTICITY OF EXPLOSION PROOF PRODUCTS YOU ARE USING

If anyone offers you an explosion proof product, you should ask for:

- i. the certification number
- ii. who the auditor is

and check its authenticity online, either on the auditor's website or on the IECEx site (www.iecex-certs.com). Manufacturers are obligated to share this information in their marketing literature. All certificates can be retrieved online, which makes it easy for you to check if it is authentic or not. You do not want an uncertified product on an oil rig or a refinery. In many countries EX products fall within the jurisdiction of specific legislation not just industry standards.









RISK 4 – PROTECT YOUR EMPLOYEES' HEALTH BY MAKING AVAILABLE ADEQUATE PROTECTION AGAINST UV AT THE WORKPLACE

Exposure to UV should be considered with care and in accordance with IEC/EN 62471 test report of your UV lamp. Unprotected and prolonged exposure to any form of UV light, including UV-A, can result in skin injuries, cataracts and possibly cancer. Even brief exposure can be hazardous if the UV intensity is very high. It is advised to always shield the eyes and face. For maximum protection, hands and arms should also be covered with long sleeves and gloves of a non-fluorescent material as in the picture above.

Certain individuals are naturally hypersensitive to all forms of UV-irradiation and should avoid any exposure. Itching, inflammation, or other unusual symptoms occur, UV exposure should cease immediately. People using certain drugs that produce photosensitivity should avoid exposure to all UV sources. Consult a medical specialist if any symptoms arise.

UV-A LED LAMPS





NDI Technician of the 180th Fighter Wing, uses a Labino BB 2.0 Series UV light to inspect an F-16 Fighting Falcon compressor blade for cracks during unit training assembly in Swanton, O.H.




NDI Technicians of the 20th Equipment Maintenance Squadron view a technical order at Shaw Air Force Base, S.C. Before inspecting any part, NDI Airmen read the TO, ensuring they follow any special instructions regarding the part. The Labino UV light is with them ready for use.



NDI Technician of the 108th Maintenance Squadron, analyzes a part of the KC-135R Stratotanker aircraft at Joint Base McGuire-Dix-Lakehurst, N.J., using a Labino UVG5 headlight.



NDT Technician of the 18th Equipment Maintenance Squadron checks for cracks and chips that could lead to a structural failure during a phase inspection at Kadena Air Base, Japan.




NDI Technician of the 28th Maintenance Squadron performs a magnetic particle inspection to search for any defects on a wire rope hook using a Labino 135 Series UV light at the Ellsworth Air Force Base, S.D.

NDI Technician of the 437th Maintenance Squadron checks a cracked chrome panel from a C-17 with a Labino BB 2.0 Series at Joint Base Charleston, S.C.






NDI Technician of the 28th Maintenance Squadron inspects a forward support bracket using a Labino 135 Series UV light at the Ellsworth Air Force Base, S.D.



NDI Technician of the 86th Maintenance Squadron takes a closer look at a nose landing gear wheel bolt during a magnetic particle inspection at Ramstein Air Base, Germany.

NDI Technician of the 379th Expeditionary Maintenance Squadron, deployed from Eielson Air Force Base, Alaska, inspects an aircraft pin for cracks under a Labino 135 Series UV light in Southwest Asia.





NDI Technician of the 22nd Maintenance Squadron dips a section of a KC-135 Stratotanker's landing gear in fluorescent chemicals and inspects using a labino UVG3 2.0 UV light at McConnell Air Force Base.



BB 2.0 Ikaros


(Mains model PN: L1074, Battery model PN: L1075)

BB 2.0 Helios

(Mains model PN: L1076, Battery model PN: L1077)

BB 2.0 Artemis

(Mains model PN: L1078, Battery model PN: L1079)




2 Year warranty

Powerful, penetrant resistant and with an Ingress Protection 68 (IP68 Waterproof). Beam profile is probably the largest and smoothest from any portable UV-A light on the market today. Depending on the model, the beam diameter is 10-11 inches / 26-28 cm and with intensities that vary from \approx 4 000 to 22 000 μ W/cm². Selected models have been tested to comply with ASTM E3022-18, Rolls-Royce RRES 90061 and Airbus AITM6-1001. Battery running times are up to 7 hours.



BB 2.0 BATTERY (DUO) OR MAINS ON A FLEXIBLE ARM

All BB 2.0 Series models can be mounted on a flexible arm with the help of a handle adaptor. The flexible arm (PN: A536) can be supplied by Labino.



OPTIONAL MEASUREMENT ACCESSORY "OLYMPOS"

Your daily NADCAP and/or ASTM E3022-18 checks can be carried out accurately with an Olympos stand (PN: A542) and an Apollo 2.0 dual meter (PN: M505).





POWERED VIA BATTERY AND MAINS (DUO) OR JUST MAINS

Powered with your choice of either battery and mains or just mains. The battery version (referred to as DUO) can also be used as mains and operate the lamp while charging the battery.



ON/OFF SWITCH

On/Off switch at the back prevents accidental activation.





BB 2.0 Series products Artemis, Helios and Ikaros are lights with a powerful and wide UV output. They provide large coverage and weigh less than many comparable products. The mains operated model weighs just 1.2 kg (2.6 lbs) and the battery operated model weighs just 1.7 kg (3.7 lbs). They are widely used for field inspections or on an MPI bench. BB 2.0 Series lamps have an ingress protection marking of IP68.

The BB 2.0 Series family of products has been specifically designed to meet the ASTM E3022-18 and ISO 3059-12 standards as well requirements set by the PRIMES. The optics used in the BB 2.0 Series meet the Rolls-Royce RRES 90061 specification. The beam profile of the UV light is extremely homogenous without any footprints showing from the LEDs, shades, dark spots or other disturbing defects.







BB 2.0 Helios (Mains model PN: L1076, Battery model PN: L1077)

BB 2.0 Helios has been tested to comply with both ASTM E3022-18 and ISO 3059-12 standards. It has also been tested to comply with Airbus AITM6-1001 at a working distance of 24 inches / 60 cm. It generates an intensity of approximately 9 000 μ W/cm² at 38 cm (15 inches). The running time of the battery version is 6 hours.

Beam profile > 1 000 µW/cm² measured at 15 inches / 38 cm of BB 2.0 Helios:



BB 2.0 Artemis (Mains model PN: L1078, Battery model PN: L1079)

BB 2.0 Artemis has been tested to comply with both ASTM E3022-18 and ISO 3059-12 standards. It generates an intensity of approximately 22 000 $\mu\text{W/cm}^2$ at 38 cm (15 inches). The running time of the battery version is 5 hours. This very high intensity UV light is ideal for the Oil & Gas industry and pipeline related users.

FACTS ABOUT BB 2.0 HELIOS and BB 2.0 ARTEMIS


| Output Characteristics | BB 2.0 Helios | BB 2.0 Artemis |
|---------------------------------------------|-----------------|--------------------------------------------------------------|
| Intensity Visible light Beam > I 000 µW/cm² | <3 lux / 0.3 fc | ≈ 22 000 µW/cm² < 8 lux / 0.7 fc Ø 10.3 inches / 26 cm |

At a distance of 38 cm (15 inches)

OUTPUT CHARACTERISTICS FOR BB 2.0 ARTEMIS AT VARIOUS DISTANCES

| Distance: | Beam diameter > 1 000 μW/cm² | Beam diameter > 300 µW/cm² |
|---------------------------------------------------------------|---------------------------------|-------------------------------------------------------------------|
| 15 inches / 38 cm 45 inches / 114 cm 75 inches / 190 cm | Ø 11.8 inches/30 cm | Ø 11.1 inches/29 cm Ø 19.3 inches/49 cm Ø 21.3 inches/54 cm |

Beam profile > 1 000 µW/cm² measured at 15 inches / 38 cm of BB 2.0 Artemis:
















BB 2.0 Ikaros (Mains model PN: L1074, Battery model PN: L1075)

BB 2.0 Ikaros has been tested to comply with both ASTM E3022-18 and ISO 3059-12 standards as well as with the internal requirements of all PRIMES listed on page 8, including Rolls-Royce RRES 90061 and Airbus AITM6-1001. It generates an intensity of approximately 4 000 $\mu\text{W/cm}^2$ at 38 cm (15 inches). The running time of the battery version is 7 hours. This is ideal for Aerospace users that need to comply with Nadcap related checklists.

Beam profile > 1 000 µW/cm² measured at 15 inches / 38 cm of BB 2.0 lkaros:

Beam Size in inch / (cm) - intensity in μ w/cm²



FACTS ABOUT BB 2.0 IKAROS

| Output Characteristics | BB 2.0 Ikaros |
|---------------------------------------------|---------------------------------------------------------------|
| Intensity Visible light Beam > 1 000 µW/cm² | ≈ 4 000 µW/cm² < 1.5 lux / 0.1 fc Ø 10.6 inches / 27 cm |

At a distance of 38 cm (15 inches)



BB 2.0 MAINS WITH CABLE WINDER

The mains version can be mounted on a cable winder with a 9.5 meter (31 feet) cable.



BATTERY VERSION PACKAGE INCLUDES:

Lamp, UV Block Goggles, Power supply for charging batteries while operating.



MAINS VERSION PACKAGE INCLUDES:

Lamp with 2 meter (6.6 feet) cord, Power Supply Unit 100-240V AC, AC power cord, UV Block Goggles.



TECHNICAL DATA

| | BB 2.0 Artemis, BB 2.0 Helios and BB 2.0 Ikaros | |
|--------------------------|--------------------------------------------------------|--|
| UV LED: | 8 (BB 2.0 Artemis, BB 2.0 Helios) 7 (BB 2.0 Ikaros) | |
| Wavelength: | 365 nm (peak) +/- 5 nm | |
| Estimated LED life time: | 30 000 hours | |
| UV-B: | 100% free from UV-B | |
| Filter: | White light block filter | |
| Power supply: | Battery or Mains | |
| Weight DUO: | 1.7 kg (3.7 lbs) | |
| Weight Mains: | 1.2 kg (2.6 lbs) | |
| Battery running time: | | |
| Ikaros | 7 hours | |
| Helios | 6 hours | |
| Artemis | 5 hours | |

Accessories for BB 2.0 Series

| | BB 2.0 Helios and BB 2.0 Ikaros |
|-------------------------------------------------------------------------------|------------------------------------|
| UV Block Visor (PN: S400) | 7 |
| UV Block Goggles "XC" (PN: S505) | 7 |
| Cable winder (PN: F175 for Mains units) | |
| Handle adaptor (PN: F146) | |
| Flexible Arm for BB 2.0 Series (PN: A536) | |
| Fricton Arm (PN: A530) | |
| Mounting Yoke and brackets for stationary mounting (PN: F800 & F801) | 1/11 |
| Protection PSU Bracket (PN: F211) | |
| Magnet for PSU (PN: A601) | + 1 |
| Protection Clear Glass Filter (PN: F132) | 0 |
| Customized Carrying Case (PN: C4200 for Mains) (PN: C4100 for Battery) | |





GX ORION REMOTE MOTHER UNIT (PN: L3100)

GX ORION UV & WH MOTHER UNIT (PN: L3101)

GX ORION UV MOTHER UNIT (PN: L3102)

GX ORION UV & WH EXTENSION UNIT (PN: L3104)

GX ORION UV EXTENSION UNIT (PN: L3105)









3 Year warranty

Modular overhead UV system that allows you to design the desired covered area by mounting together multiple units. GX Orion is the only overhead UV-A system on the market that offers all of the following qualifications: Certified with an ingress protection marking of IP68 Waterproof, classified as penetrant resistant, tested to comply with ASTM E3022-18, Rolls-Royce RRES 90061 and Airbus AITM6-1001, and carries a 3-YEAR WARRANTY.







OPTION 1: REMOTE CONTROLLED

A remote control allows you to switch on/off the UV and White Light, change the intensity, and set up the timer from a distance.



OPTION 2: WITH UV ON/OFF BUTTON ONLY

GX Orion comes with a UV only option as well.



OPTION 3: WITH UV AND WHITE LIGHT ON/OFF BUTTON ONLY

GX Orion comes with a UV and white light only option as well.



GLASS SURFACE WITH 10 UV **LEDS AND 1 WHITE LIGHT**

A glass surface prevents damage of sensitive components such as filters and LEDs.



Labino's LED overhead inspection lamp, GX Orion, is a modular system that can be used to cover large areas. GX Orion is certified with an ingress protection marking of IP68, the highest ingress protection class possible, making it an extremely useful tool for inspection areas with excessive liquids. There are three different models to choose from, remote controlled with multiple UV intensities, UV on/off button only, and UV and visible light on/off buttons only.

The GX Series has been specifically designed to meet the ASTM E3022-18 and ISO 3059-12 standards as well requirements set by the PRIMES. The optics used in the GX Series meet Rolls-Royce RRES 90061 specification. The beam profile of the UV light is extremely homogenous without any footprints showing from the LEDs, shades, dark spots or other disturbing defects.

All GX Orion models have a built-in PLC interface designed to connect to your PLC system. You can chose a "mother" or an "extension" GX Orion unit, with or without remote panel, with or without on/off power switches and still be able to monitor the unit completely through your computer via the PLC interface.

There are two types of what we refer to as "extension" units. The difference of the two is the white light. GX Orion UV & WH Extension unit (PN L3104), is used to extend the coverage of GX Orion UV & WH mother unit or GX Orion REMOTE mother unit. Both these units have white light that emits 1 076 lux (100 fc) at a distance of 12 inches / 30 cm. GX Orion UV Extension unit (PN L3105), is used to extend the coverage of GX Orion UV only as this mother unit does not have a white light.

TECHNICAL DATA

| ILCIINICAL DAIA | |
|--------------------------|------------------------------------------------------------------------------------------------------------------------------------------------------------------------------------------|
| | GX Orion |
| | |
| UV LED: | 10 |
| Wavelength: | 365 nm (peak) +/- 5 nm |
| Estimated LED life time: | 30 000 hours |
| UV-B: | 100% free from UV-B |
| Filter: | White light block filter |
| Power supply: | Mains |
| Weight: | GX Orion REMOTE: 2.6 kg / 5.8 lbs GX Orion UV & WH: 2.5 kg / 5.5 lbs GX Orion UV: 2.5 kg / 5.5 lbs |
| Dimensions (L x W x H): | GX Orion REMOTE: inch: 7.9 x 6.6 x 3.1 / cm: 20 x 16.5 x 8 GX Orion UV & WH: inch: 7.9 x 5.9 x 3.1 / cm: 20 x 15 x 8 GX Orion UV: inch: 7.9 x 5.9 x 3.1 / cm: 20 x 15 x 8 |



THREE GX ORION REMOTE MOUNTED TOGETHER ON THE SHORT SIDE

Multiple GX Orion REMOTE "Extension" units can be mounted on a "mother" unit either on the long side or the short side.



GX ORION "MOTHER" PACKAGE INCLUDES:

GX Orion lamp of your choice, 4 Stainless steel bars for mounting, 4 chains with snap links, Power Supply Unit, cable between PSU and GX unit, cable between PSU and wall socket.




GX ORION "EXTENSION" PACKAGE INCLUDES:

GX Orion lamp with UV & WH or only UV LEDs, 2 stainless steel bars and 1 cable connection for assembly short side to short side, 2 stainless steel brackets and 1 cable connection for assembly long side to long side, 4 chains with snap links.

- 1. The price of one GX Orion is between 50-70% lower than competing lights.
- 2. GX Orion offers the best warranty terms in the industry, 3 years.
- 3. GX Orion has the highest IP class possible, IP68.
- 4. Zero LEDs out from day of launch, 4 years ago.
- 5. GX Orion is stable at switch on, no waiting time.

...affordable and durable!









GX ORION REMOTE MOTHER UNIT (PN: L3100)

GX Orion REMOTE has been tested to comply with both ASTM E3022-18 and ISO 3059-12 standards. It generates an intensity that can be adjusted to vary from approximately 1 500 to 7 000 μ W/cm², at a distance of 15 inches / 38 cm. It has a powerful white light that can illuminate 1 076 lux

(100 fc) at a distance of 12 inches / 30 cm. A remote control allows you to switch on/off the UV and white Light, change the intensity and set up the timer from up to 5 meters (16 feet) away.



UV LIGHT ON/OFF FUNCTION:

Powers on / off the UV light. The lamp has a built-in memory function that repeats the last intensity used.

WHITE LIGHT ON/OFF FUNCTION:

Powers on / off the white light, with an illuminance of 1 076 lux (100 fc), at a distance of 12 inches / 30 cm.

DIMMER FUNCTION:

Display shows the dimmer function in 250 steps. The UV irradiance can be increased (+) to achieve the maximum irradiance of 7000 $\mu\text{W/cm}^2$ at step 250 or decreased (-) to achieve the minimum irradiance of 1500 $\mu\text{W/cm}^2$ at step 1, at a distance of 15 inches / 38 cm.

TIMER FUNCTION:

Press + for increased time (up to 480 minutes or 8 hours) and – for decreased time (down to zero). The number of minutes the lamp is programmed to stay on before shutting down automatically is shown on the display.







GX ORION UV & WH MOTHER UNIT (PN: L3101)

GX Orion UV & WH has been tested to comply with both ASTM E3022-18 and ISO 3059-12 standards. It has also been tested to comply with Airbus AITM6-1001 at a working distance of 21 inches / 53 cm. It generates an intensity of approximately 7 000 μ W/cm² at 38 cm (15 inches). It has a powerful white light that can illuminate 1 076 lux (100 fc) at a distance of 12 inches / 30 cm. This model does not have a remote, it comes with one UV and one white light ON/OFF button.

FACTS ABOUT GX ORION REMOTE AND GX ORION UV & WH

| Output Characteristics | GX Orion REMOTE and GX Orion UV & WH |
|-------------------------------------------------------|-----------------------------------------------------------------------------|
| Intensity (maximum) Visible light Beam > I 000 µW/cm² | ≈ 7 000 µW/cm² <3 lux / 0.3 fc Ø 13 inches x 9 inches / 33 cm x 23 cm |

At a distance of 38 cm (15 inches)

Beam profile > 1 000 μ W/cm² measured at 15 inches / 38 cm of GX Orion REMOTE and GX Orion UV & WH:



THREE GX ORION REMOTE MOUNTED TOGETHER ON THE LONG SIDE

Multiple GX Orion REMOTE "slave" units can be mounted on a "mother" unit either on the long side or the short side.



THREE GX ORION UV & WH MOUNTED TOGETHER ON THE SHORT SIDE

Multiple GX Orion ^{UV & WH} "slave" units can be mounted on a "mother" unit either on the long side or the short side.







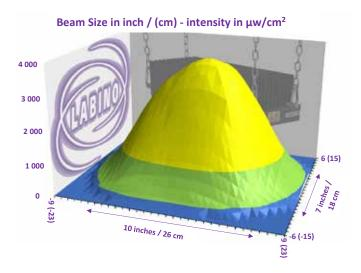




GX Orion UV (PN: L3102)

GX Orion ^{UV} has been tested to comply with both ASTM E3022-18 and ISO 3059-12 standards as well as with the internal requirements of all PRIMES listed on page 8, including Rolls-Royce RRES 90061 and Airbus AITM6-1001. It generates an intensity of approximately 4 500 μ W/cm² at 38 cm (15 inches). This model does not have a remote, it comes with one UV ON/OFF button.

Beam profile > 1 000 μW/cm² measured at 15 inches / 38 cm of GX Orion ^{uv}:



FACTS ABOUT GX ORION UV

| Output Characteristics | GX Orion ^{UV} |
|---------------------------------------------|--------------------------------------------------------------------------------|
| Intensity Visible light Beam > I 000 µW/cm² | ≈ 4 500 µW/cm² < 1.5 lux / 0.2 fc Ø 10 inches x 7 inches / 26 cm x 18 cm |

At a distance of 38 cm (15 inches)



THREE GX ORION UV MOUNTED TOGETHER ON THE SHORT SIDE

Multiple GX Orion "" "slave" units can be mounted on a "mother" unit either on the long side or the short side.

Accessories for GX Series

| | GX Orion |
|-----------------------------------------------------------------------------------------------------|----------|
| UV Block Visor (PN: S400) | 7 |
| UV Block Goggles "XC" (PN: S505) | 7 |
| Foot Pedal (PN: A603 for GX Orion REMOTE) (PN: A605 for GX Orion UV & WH or GX Orion UV) | |
| Power Button (PN: A604 for GX Orion REMOTE) (PN: A606 for GX Orion UV & WH or GX Orion UV) | |



Cosmos (PN: L3200)

3 Year warranty

Introducing Cosmos, a truly unique product that was missing from the NDT industry. A UV light specifically designed to withstand the harsh conditions of a wash station and cover with UV an area of 7 x 7 feet (2 x 2 meters) from a distance of 10 feet (3 meters) – the largest in the world!

Wash station areas are often neglected, equipped with multiple UV tubes that require frequent replacement or with UV lights that are no longer considered suitable for use on inspection booths.

Some UV lights designated for wash stations generate excessive heat causing the LEDs to have a short life. Due to the large covered area near wash stations, especially in

ally inspect if there is a problem with any UV LED and you can maintain the light on your own as ASTM E3022-18 is not applicable for wash stations. Replacement LED parts are available for you to stock and replace onsite, if needed. Cosmos can cover with UV an area of 7 X 7 feet (2 x 2 meters), with a minimum of 300 μ W/cm², from a distance of 10 feet (3 meters). Can you say the same for any other

The NDT technician should control the equipment and not the equipment the NDT technician

aerospace, a common design mistake is to populate a UV light with as many LEDs as possible, to forcefully irradiate as much UV as possible. This causes the UV LEDs to fail faster due to excessive heat. Often, you cannot see if LEDs are out because they are hidden. Several are mounted together and unless all are out there is no suspicion of failure. As more LEDs fail, Irradiance drops, undetected. The NDT technician should control the equipment and not the equipment the NDT technician.

Cosmos is a UV light, specifically designed for wash stations, it has excellent heat management and allows you to be in control. You can visu-



light? Cosmos comes with a 3-year warranty.

Cosmos had its official launch at the 2021 ASNT in Phoenix, AZ and participants had the opportunity to examine the robustness and functionality of the light and verify the output and performance on a large 10 X 10 feet (3 x 3 meters) screen. The picture was taken from the same event.





Covers with UV an area of 7×7 feet (2 x 2 meters) from a distance of 10 feet (3 meters) – the largest beam in the world!





Waterproof.

For easy mounting.



Apollo 2.0 (Single Kit PN: M505, Double kit PN: M506)



Radiometer/photometer measuring UV and visible light via a wireless sensor. Apollo 2.0 is traceable to NIST (National Institute of Standards and Technology) and is in compliance with ISO 3059-12. We calibrate Apollo 2.0 in accordance to ISO / IEO 17025. Our accreditation has been certified by SWEDAC and carries the accreditation number 10391. Our Apollo 2.0 dual meter calibration services are now offered in Chicago (USA), Houston (USA), Toronto (Canada), Stockholm (Sweden), Bilbao (Spain), St. Etienne de Tulmont (France) and Singapore. All authorized calibration centers follow a specific process proprietary to Labino, all have the same equipment, and all receive the same training.



WIRELESS SENSOR

Measures up to a distance of 5 meters (16 feet) from the Reader unit.



RED OLED SCREEN

Red OLED screen for easy readings in a dark environment and a peak function to identify the highest reading.





An instrument for accurate measurement of UV-A

irradiation and visible illuminance. Extra engineering effort is taken to make an accurate measurement of visible light emission from a UV-A lamp by incorporating a superior band pass filter containing only non-fluorescent materials. The instrument provides fast measurement as it offers auto ranging and concurrent measuring of visible light and UV-A irradiation. It is ergonomic and easy to use due to its light weight chassis, wireless sensor unit and compact size. Apollo 2.0 is traceable to NIST (USA's National Institute of Standards and Technology).

Transmission of data is done via Bluetooth. The wireless sensor enables the user to measure from a distance of up to five meters. This feature ensures that the sensor unit is stable and no movement occurs from connecting cables during measurement. Each sensor unit incorporates both the UV and white light sensor.

Apollo 2.0 comes as a single kit or as a double kit. The single kit includes one reader unit and one wireless sensor unit. A double kit includes one reader unit and two wireless sensor units. As only the sensor needs to be send for recalibration, the double kit is a convenient tool so that operations are never disrupted. Please note that Aerospace companies that are audited by Nadcap must send in both the reader and the sensor for recalibration.

The meter features hold and peak functions. The "Hold" function stores the present value measured and the "Peak" button stores the highest value measured.



APOLLO 2.0 SINGLE KIT PACKAGE INCLUDES:

Reader unit, Sensor unit, Calibration certificate, Carrying case.



APOLLO 2.0 DOUBLE KIT PACKAGE INCLUDES:

Reader unit, two sensor units, Calibration certificate, Carrying case.

SPECTRAL SPECIFICATION APOLLO 2.0

| SPECIKAL SPECIFICATION APOLLO 2.0 | |
|-----------------------------------|-------------------------------------|
| UV Light Sensor | |
| | |
| Spectral | |
| Sensitivity: | 320 nm to 400 nm |
| Operation Range: | o to 50,000 µW/cm² |
| Accuracy: | UV Light: +/- 4 % |
| | |
| | White Light Sensor |
| | White Light Sensor |
| Spectral | White Light Sensor |
| Spectral Sensitivity: | White Light Sensor 450 nm to 650 nm |
| • | |
| Sensitivity: | 450 nm to 650 nm |

Accessories for Apollo 2.0

Olympos measurement stand (PN: A542)



Olympos (PN: A542)

Measure the UV-A and white light output of any of your Labino UV-A LED lights with accuracy at 15 inches (38 cm) and stay in compliance with the pledged standards.









PLATES CAN BE USED INTERCHANGEABLY

Different size plates can be used interchangeably on the Olympos stand to measure any Labino UV-A light you have. Fox example, all BB 2.0 Series lights can make use of the same large size plate.

ADJUSTABLE SCALE

The plates that accommodate the lights can be adjusted up or down along the 20 inch / 50 cm line.



APOLLO 2.0 READER UNIT

The wireless feature allows accurate readings of the UV intensity, preventing accidental movements from connecting cables. Apollo 2.0 can provide readings from a distance of 5 meters (16 feet).



APOLLO 2.0 SENSOR UNIT

Apollo 2.0 compact wireless sensor can be placed at a fixed position on the Olympos stand, providing accurate UV readings for all handheld Labino UV lights.



Over the last 5 years, the NDT industry has adopted new standards for LED blacklights, authored by ASTM (i.e. ASTM E3022-18) and the PRIMES (i.e. Rolls-Royce RRES 90061, Airbus AITM6-1001), to ensure that the properties and quality of the UV lights used are suitable for NDT inspections. Labino has UV lights in its product portfolio that are tested to comply with all relevant ASTM, ISO and PRIMES requirements. These requirements as well as the various checklists of NDT Technicians, such as NADCAP compliant technicians, require frequent tests and measurements of the UV lights at a distance of 15 inches (38 cm).

Labino is proud to introduce to the market, Olympos, the first measurement stand for UV lights, especially designed to conduct such measurements and help NDT professionals to remain in compliance with the pledged standards.

Olympos measurement stand comes with three different size plates that can be used interchangeably on the stand. This enables all Labino LED blacklights (UVG3 2.0 Series, MB 3.0 Series, BB 2.0 Series) to be measured from the same distance using the Labino Apollo 2.0 UV and White light meter or any other meter.



MEASURING MB 3.0 SERIES UV-A INTENSITY WITH OLYMPOS

Hercules, Zeus, Hermes, Selene and Atlas can all be measured using the same medium size plate.




MEASURING UVG3 UV INTENSITY WITH OLYMPOS

The UVG3 2.0 Spotlight, UVG3 2.0 Midlight and UVG3 2.0 Floodlight can all be measured using the same small size plate.



MEASURING UVG5 UV INTENSITY WITH OLYMPOS

The UVG5 2.0 Spotlight, UVG5 2.0 Midlight and UVG5 2.0 Floodlight can all be measured using the same small size plate.



THREE DIFFERENT SIZE PLATES THAT FIT ALL LABINO HANDHELD LIGHTS

Olympos measurement stand comes with three different size plates that can be used interchangeably on the stand. This enables all Labino handheld LED blacklights (UVG 2.0 Series, MB 3.0 Series, BB 2.0 Series) to be measured with accuracy. The large plate is used to measure BB 2.0 Series lights, the medium plate is used to measure MB 3.0 Series lights and the small plate is used for all UVG 2.0 Series lights.



List of Part Numbers

| UVG3 2. | o SERIES LIGHTS AND ACCESSORIES |
|---------|----------------------------------------------------|
| L124 | UVG3 2.0 SPOTLIGHT |
| L125 | UVG3 2.0 MIDLIGHT |
| L126 | UVG3 2.0 FLOODLIGHT |
| | Contact us for select combinations of double kits |
| A532 | UVG Variable Gooseneck Arm |
| F107 | Rubber Bumper for UVG3 2.0 Series |
| UVG5 2. | o SERIES LIGHTS AND ACCESSORIES |
| L127 | UVG5 2.0 SPOTLIGHT with white light |
| L128 | UVG5 2.0 MIDLIGHT with white light |
| L129 | UVG5 2.0 MIDLIGHT without white light |
| L130 | UVG5 2.0 FLOODLIGHT with white light |
| L131 | UVG5 2.0 FLOODLIGHT without white light |
| MB 3.0 | SERIES LIGHTS AND ACCESSORIES |
| L119 | MB 3.0 Zeus Mains |
| L118 | MB 3.0 Zeus Battery |
| L122 | MB 3.0 Zeus Battery w/Athena |
| L121 | MB 3.0 Hermes Mains |
| L120 | MB 3.0 Hermes Battery |
| L123 | MB 3.0 Hermes Battery w/Athena |
| L139 | MB 3.0 Selene Mains |
| L138 | MB 3.0 Selene Battery |
| L140 | MB 3.0 Selene Battery W/Athena |
| L125 | MB 3.0 Atlas Mains |
| L124 | MB 3.0 Atlas Battery |
| L126 | MB 3.0 Atlas Battery W/Athena |
| A533 | MB Variable Gooseneck Arm |
| A538 | Flexible Arm for MB 3.0 Series Mains Units |
| A541 | Flexible Arm for MB 3.0 Series Battery Units |
| F106 | Rubber Bumper for MB 3.0 Series |
| F111 | Rubber Bumper for MB 2.0 Series (fits Hercules Ex) |
| F105 | Thumb screws for MB 3.0 Series (Battery only) |
| A504 | MB 3.0 Belt holster |
| A507 | MB 3.0 Hand grip band |
| HERCUL | ES EX |
| L3000 | Hercules Ex |
| | |

| BB 2.0 S | ERIES LIGHTS AND ACCESSORIES |
|----------------|-----------------------------------------------------------------------------------------|
| L1074 | BB 2.0 Ikaros Mains |
| L1075 | BB 2.0 Ikaros Battery |
| L1076 | BB 2.0 Helios Mains |
| L1077 | BB 2.0 Helios Battery |
| L1078 | BB 2.0 Artemis Mains |
| L1079 | BB 2.0 Artemis Battery |
| A536 | Flexible Arm for BB 2.0 Series Units (Mains or Battery) |
| A530 | Friction Arm for BB 2.0 Series (or MB 2.0 Series) |
| F175 | Cable Winder for BB 2.0 Mains |
| F800 & F801 | Mounting yoke with brackets and screws |
| GX ORIC | ON LIGHTS AND ACCESSORIES |
| L3100 | GX ORION REMOTE MOTHER UNIT |
| L3101 | GX ORION UV & WH MOTHER UNIT |
| L3102 | GX ORION UV MOTHER UNIT |
| L3104 | GX ORION UV & WH SLAVE UNIT |
| | (fits GX ORIONREMOTE and GX ORIONUV & WH MOTHER UNITS) |
| L3105 | GX ORION ^{UV} SLAVE UNIT (fits GX ORION ^{UV} MOTHER UNIT only) |
| A603 | Foot Pedal for GX Orion REMOTE |
| A605 | Foot Pedal for GX Orion UV & WH or GX Orion UV |
| A604 | Power Button for GX Orion REMOTE |
| A606 | Power Button for GX Orion ${}^{\mbox{\tiny UV\&WH}}$ or GX Orion ${}^{\mbox{\tiny UV}}$ |
| APOLLO | 2.0 |
| M505 | Apollo 2.0 Single Kit (1 reader, 1 sensor) |
| M506 | Apollo 2.0 Double Kit (1 reader, 2 sensors) |
| M507 | Apollo 2.0 sensor unit only |
| M508 | Apollo 2.0 reader unit only |
| GENERA | L ACCESSORIES |
| A542 | Olympos Measurement Stand for Apollo 2.0/BB 2.0 Series/MB 2.0 Series/UVG Series |
| S400 | UV Block Visor |
| S505 | UV Block Goggles "XC" |
| COSMO | 5 |
| L3200 | Cosmos |




Labino North America Customer Service:

Tel: +1 202 888 2025 Email: labino@labino.com

Labino European Customer Service:

Tel: +46 76677 3406 Email: labino@labino.com



Labino AB shall not be held liable for any errors or omissions resulting from the test procedures that were used in validating performance of any Labino AB product nor for unforeseen errors or omissions in digital or printed material.